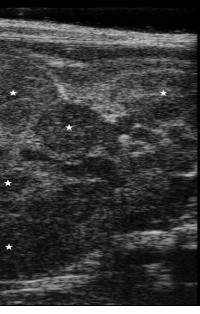
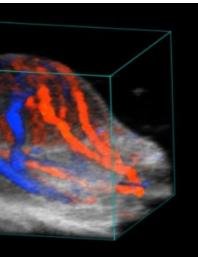


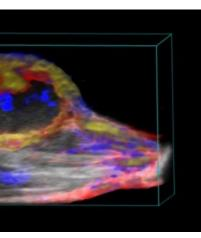
Sponsored by: Emory Pediatric Animal Physiology Core



Academic partners advancing pediatric research







Cancer Imaging Seminar

Vevo Imaging System Applications in Cancer Research Mouse Models

Learn about the possibilities of ultra-high resolution, noninvasive, in vivo imaging for cancer research

Speaker: Nuno Sacadura, MSc

Date: Tuesday, March 21, 2023

Time: 9 am

Location: Winship C5012 Kauffman Auditorium

1365 Clifton Road NE, Bldg C

Seminar Topics

- Early Tumor/Disease Detection
- Quantification of Tumors in 2D & 3D (high resolution images and/or videos)
- Longitudinal Studies of Orthotopic and Subcutaneous Tumors
- Visualization and quantification of angiogenesis, vasculature, and perfusion
- Image-Guided Injections of cell suspensions
- Measuring Hypoxia

Register Here



About the AP Core



